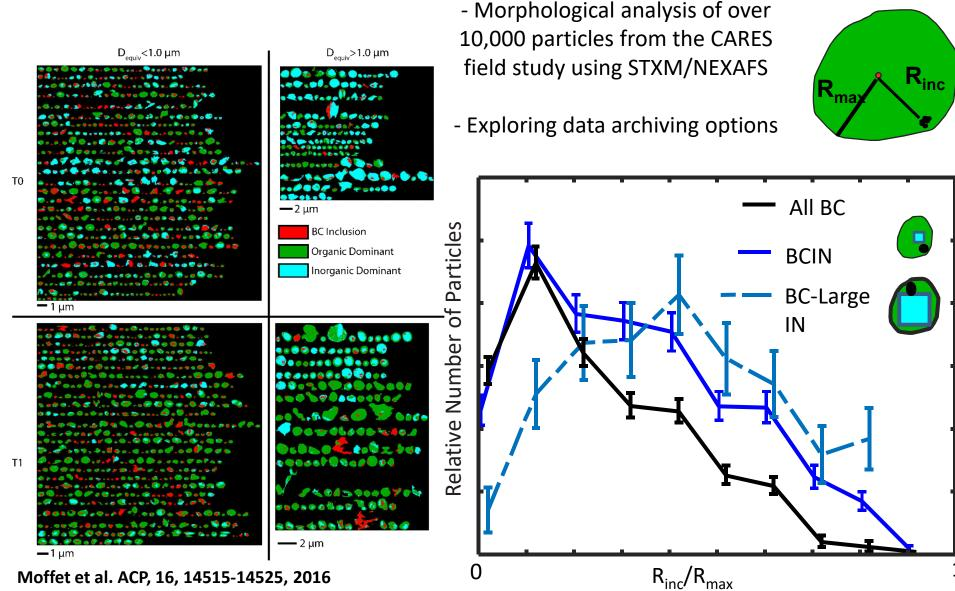
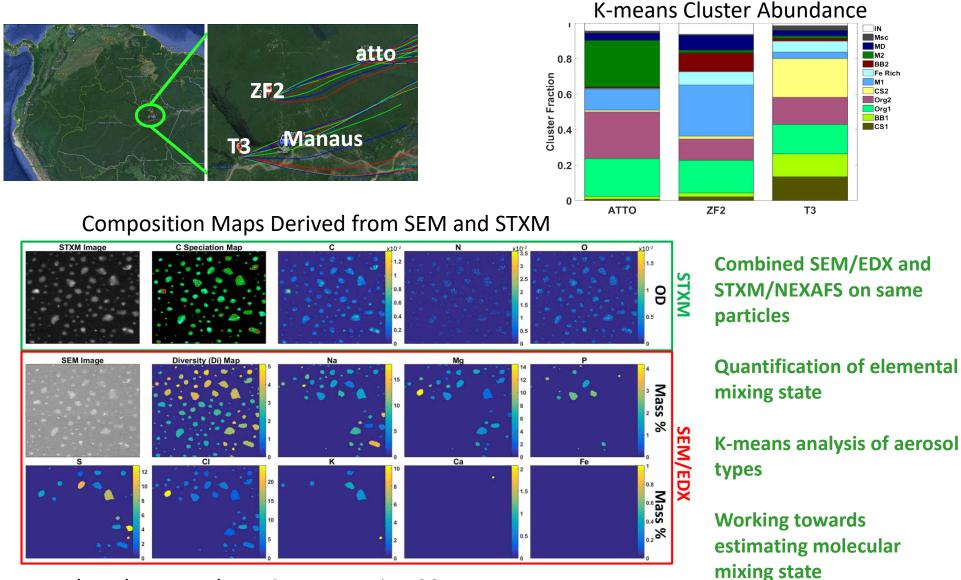
Inorganic (IN) Inclusions Affect BC Radial Distributions




1

Single Particle Characterization of Rural and Remote Sites During GoAmazon IOP2



Fraund et al. Atmosphere, in preparation 2017

Investigation of Atmospheric Solid Organic Particles (ASOPs) at SGP

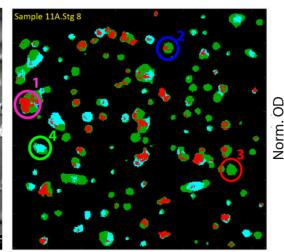


Rain Event: 1

Sample: 12 3 456

2

7 8 910

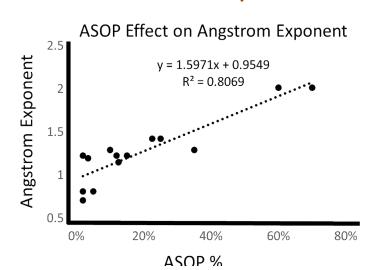


SEM is used to determine abundance of ASOPs

STXM quantifies abundance of light elements

Peripheral PSAP data is used to investigate angstrom exponent

Angstrom exponent is correlated with %ASOPs in atmosphere



Ο

Ν

300

400

Photon energy (eV)

20 a) 15 σ_{abs} (1/Mm) 10 b) 40 30 20 10 C) Exponent Angstrom -2 Apr 26 Apr 29 May 05 May 08 May 11 May 14 May 17 May 02

11 12 13

34 5

6

14 15 16 17 18 19

78

Bonanno et al, GRL, In Prep, 2017.