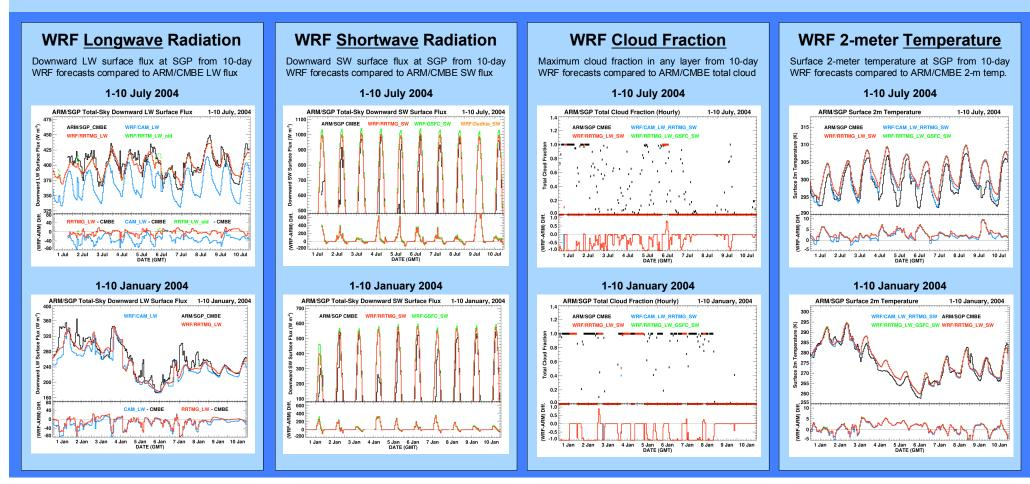
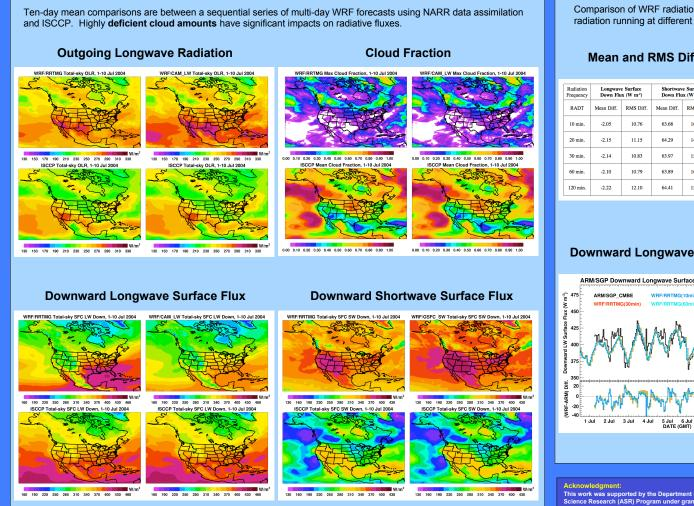
# Atmospheric System Research

# Assessment of Radiation Options in the Advanced Research WRF Weather Forecast Model



Michael J. lacono and Thomas R. Nehrkorn, Atmospheric and Environmental Research, Inc., 131 Hartwell Avenue, Lexington, MA 02421 USA





Regional Comparison of WRF Radiation to ISCCP for 1-10 July 2004

## Impact of Radiation Frequency on WRF Flux and Temperature

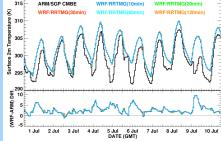
Comparison of WRF radiation and surface temperature for 1-10 July, 2004 using the RRTMG radiation running at different frequencies of the radiation calculation (10, 20, 30, 60 and 120 minutes).

## Mean and RMS Differences

Radiation Frequency	Longwave Surface Down Flux (W m <sup>2</sup> )		Shortwave Surface Down Flux (W m <sup>-2</sup> )		2m Temperature (K)	
RADT	Mean Diff.	RMS Diff.	Mean Diff.	RMS Diff.	Mean Diff.	RMS Diff.
10 min.	-2.05	10.76	63.68	165.78	2.83	1.83
20 min.	-2.15	11.15	64.29	148.20	2.83	1.76
30 min.	-2.14	10.83	63.97	157.54	2.84	1.80
60 min.	-2.10	10.79	63.89	161.48	2.84	1.81
120 min.	-2.22	12.10	64.41	155.01	2.86	1.73



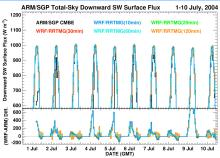
2-meter Surface Temperature



## **Downward Longwave Surface Flux**

## ARM/SGP Downward Longwave Surface Flux 1-10 July, 2004 12 WRE/RRTMG(10min) 1100 900 700 Jiff. 600 400 200 0 7 Jul 8 Jul 9 Jul 10 Jul

## **Downward Shortwave Surface Flux**



This work was supported by the Department of Energy Atmospheric Science Research (ASR) Program under grant DE-FG02-92ER61549.

#### AER RT web site: rtweb.aer.com Reference: Coro, MJ, J.S. Delamere, E.J. Mlawer, M.W. Shephard, S.A. Gough, and W.D. Collins, (2008), Radiative forcing by long-lived greenhouse gases: Calculations with the AER radiative transfer models. J Geophys. Res., 113, D13103, doi:10.1029/2008/D009944.